

Enhancement of an IEC Device with a Helicon Ion Source for Helium-3 Fusion

Gabriel E. Becerra*, Gerald L. Kulcinski and John F. Santarius

> Fusion Technology Institute University of Wisconsin–Madison

> > *E-mail: <gbecerra@wisc.edu>

THE UNIVERSITY WISCONSIN

13th U.S.-Japan Workshop on Inertial Electrostatic Confinement Fusion Sydney, New South Wales, Australia | December, 2011

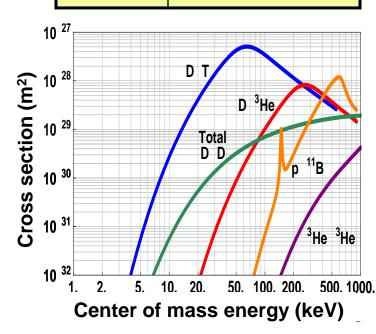


Neutron production from helium-3 fusion is minimal



- High-energy neutrons:
 - induce radioactivity in the first wall;
 - do not allow for direct conversion.
- ³He(³He,2p)⁴He advantages:
 - No direct neutron production
 - Negligible neutrons from side reactions
 - All reactants and products are stable
 - \rightarrow <u>Radioactivity concerns are minimized</u>
- Challenges:
 - Low fusion cross-section, need higher ion energies
 - Fuel cost and availability

Neutron rate per watt of fusion (from fuel only)	
Reaction	Neutrons/s (MeV)
D-T	$4 \times 10^{11} (14.1)$
D-D	9 × 10 ¹¹ (2.45)
D- ³ He	$2 \times 10^{10} (2.45)$
³ He- ³ He	~ 0

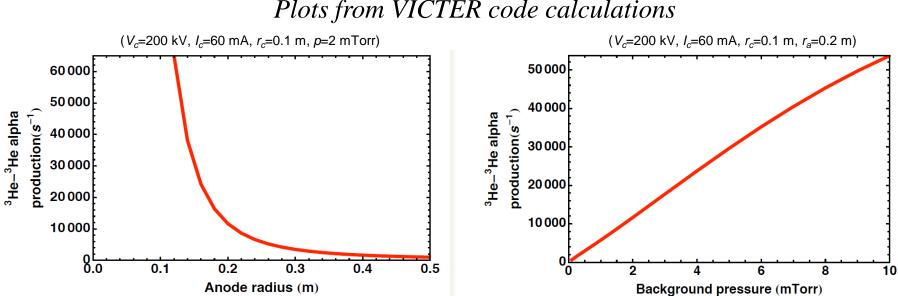




Helium-3 fusion experiments can benchmark the VICTER code



- ³He fusion: no molecular ions \rightarrow easier to model
- Experiments can help benchmark the VICTER code on spherically convergent ion flow, in its single-ion-species formalism^{*}
- VICTER models beam-background fusion reactions only



Plots from VICTER code calculations

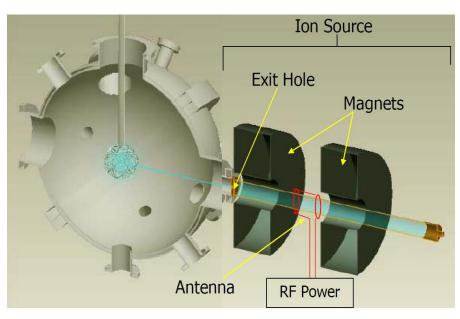
*G.A. Emmert and J.F. Santarius, Phys. Plasmas 17, 013502 (2010).




The HELIOS IEC device



- HELIOS was designed specifically for ³He fusion experiments*:
 - uses an external helicon plasma as source of ions
 - high density, allows for lower neutral pressure in chamber
 - single grid acts as cathode, chamber walls as anode




*G.R. Piefer et al., Fusion Sci. and Technol. 47, 1255 (2005).






The HELIOS IEC device





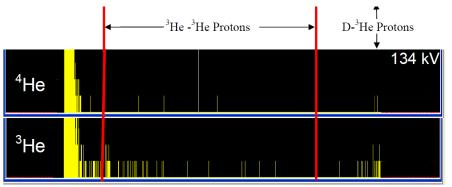
Hydrogen helicon plasma 1mTorr, 500 W, 500G








• Piefer, 2006: ³He fusion protons in an IEC device first detected.



- Record rate: 1.1×10^3 reactions/s ($V_c = -134$ kV, $I_{ion} = 7$ mA)
- Too low for diagnostic investigations IEC physics with ³He fuel
 - e.g. reactant energy distributions, spatial profiles of fusion events
- Campaign to increase ³He fusion rates:
 - raise the ion current extracted from the helicon ion source
 - enhance the high-voltage capabilities

Helicon ion source has been upgraded with a quartz-to-metal seal

- New ion source discharge chamber:
 - custom-made assembly with a quartz-to-molybdenum seal
 - rated for up to 350 °C, higher than the previous O-ring seal
 - removes need for a castable alumina heat shield
 - \rightarrow fewer impurities, crucial for helium plasmas



Characterization of the helicon plasma is needed for understanding how to optimize it




- Proper measurements of n_0 and T_e needed for:
 - confirming any progress in increasing these parameters
 - information for designing a new extraction system, currently a single grounded electrode with an aperture.
- Previous attempts at characterizing this source:
 - a Langmuir probe, which melted at high rf power levels*;
 - a "witness plate" technique to determine the extracted ion current*;
 - a spectroscopic study based on a collisional-radiative model[†], valid for hydrogen only:
 - $n_0 \sim 3-7 \times 10^{11}$ cm⁻³ and $T_e \sim 4-6$ eV for up to 1.5 kW rf power and 1.2 kG magnetic field.





• A double Langmuir probe and its associated circuit have been constructed to measure the plasma density and electron temperature of the helicon ion source.

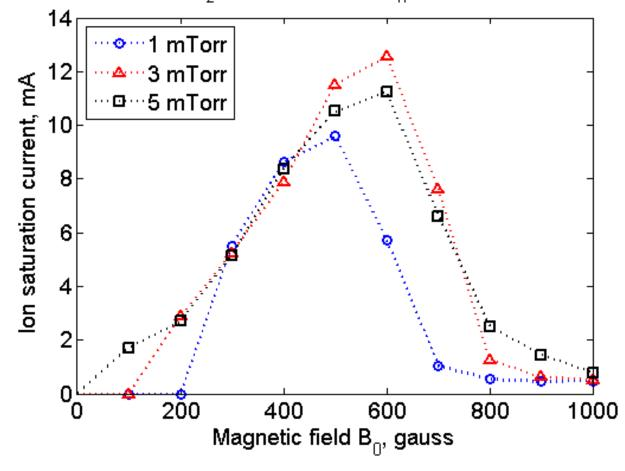


- Currents limited to the ion saturation current << electron saturation current, mitigating the heat load
- Probe is electrically isolated, floats with the rf variation, intrinsically compensating for helicon plasma oscillations.
- Probe electrodes: planar tantalum discs placed in the extraction region, near the helicon source aperture.

Hydrogen plasma density near aperture reaches a maximum at 500-600 G



H₂ helicon plasma, P_{rf}= 1 kW

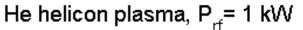


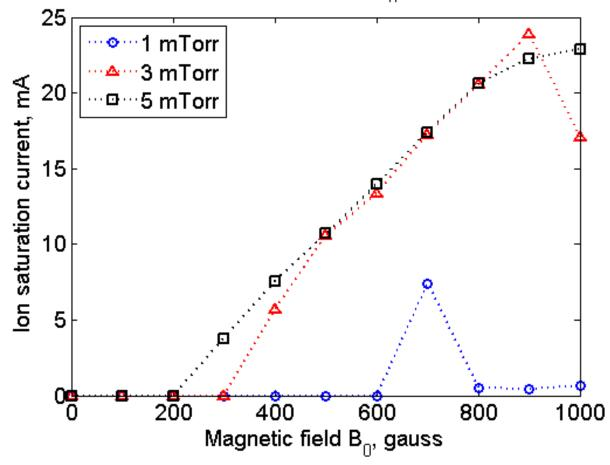
- $n_0 \sim 1-3 \times 10^{11} \text{ cm}^{-3}$
- $T_e \sim 8-20 \text{ eV}$

• Density does not increase monotonically with magnetic field

• Maximum density achieved at intermediate pressure

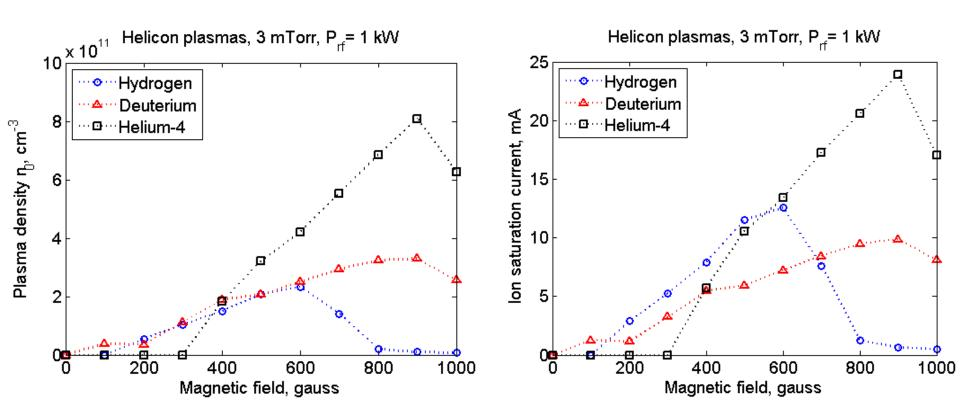
Helium-4 plasma density near aperture tend to increase with magnetic field





- $n_0 \sim 4-8 \times 10^{11} \text{ cm}^{-3}$
- $T_e \sim 10-15 \text{ eV}$
- Difficult to obtain a dense plasma at 1 mTorr
- Density increases monotonically with magnetic field

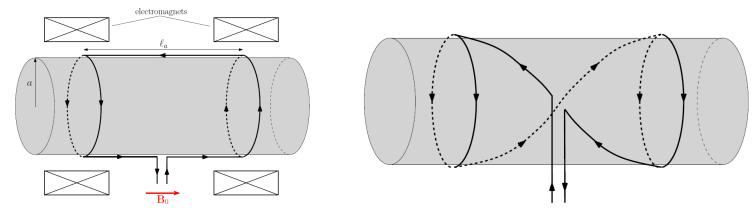
Heavier gases yield denser plasmas, but not necessarily higher currents





Increasing the ion current extracted from the helicon source

- Emission-limited extractable ion current: Bohm current ~ $n_0 T_e^{1/2}$.
- Approaches to increasing helicon plasma density:
 - Change of rf antenna from Nagoya type III to a twisted Nagoya geometry: ~50% increases observed*.

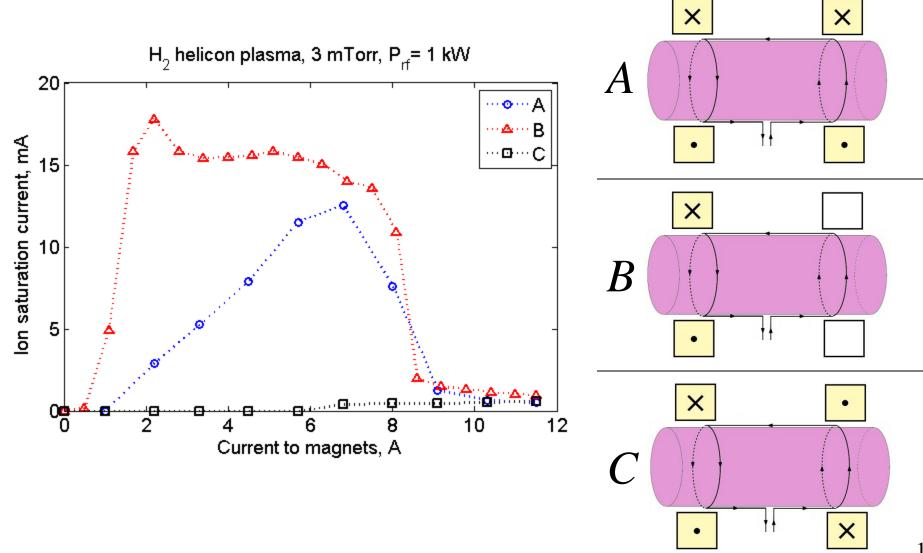


• Change of magnetic field from uniform axial geometry to nonuniform field: increase by factor of ~3-4 observed[†].

*D.D. Blackwell and F.F. Chen, *Plasma Sources Sci. Technol.* **6**, 569 (1997). [†]H.D. Jung et al., *IEEE Trans. Plasma Sci.* **35**, 1476 (2007).

Changing B-field geometry yields denser plasma over a broad range of field strengths



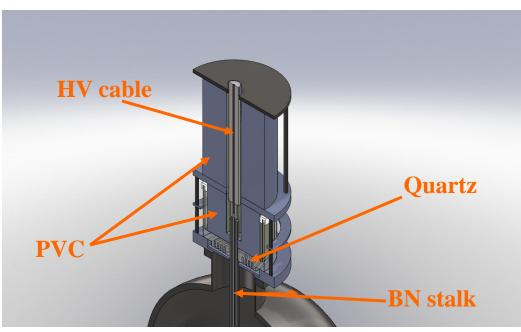




High-voltage capabilities



- Since 2009: 300 kV, 200 mA power supply
- New high-voltage feed-through designed and constructed, to allow for higher voltage operation:
 - Longer surface paths to ground
 - Non-conducting materials: quartz, PVC



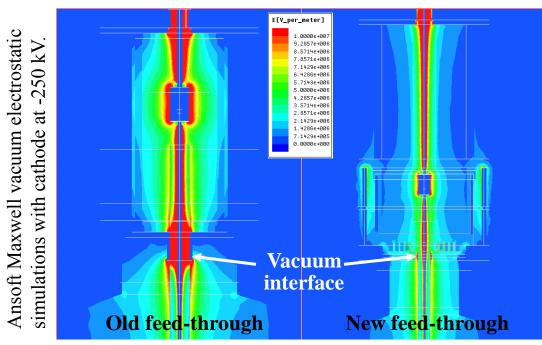




High-voltage capabilities



• Electrostatic model: much reduced electric fields, particularly near the vacuum interface, where failures typically occur.



• Tests of the new HV voltage feed-through will be done once the construction of the new intermediate buffer and switching circuit is complete.



Summary and Conclusions



- HELIOS is undergoing upgrades to increase the ³He-³He fusion rates:
 - Enhancing the high-voltage capabilities
 - New power supply, HV feed-through, switching system
 - Increasing the extractable ion current from the helicon source
 - Characterization of helicon plasma with double probe
- Achieving higher rates will give way to:
 - Experimental studies of IEC physics with helium-3 fuel
 - Reactant ion energy distributions
 - Spatial profiles of fusion events
 - Comparison with VICTER code on spherically convergent ion flow.